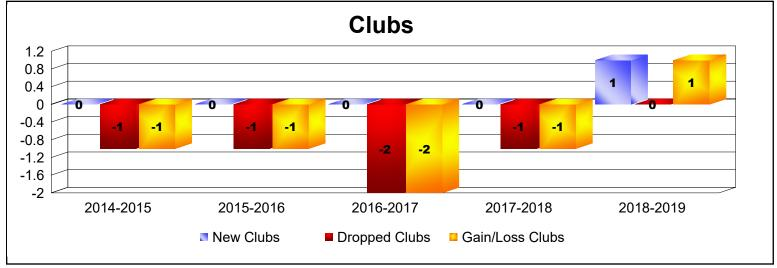
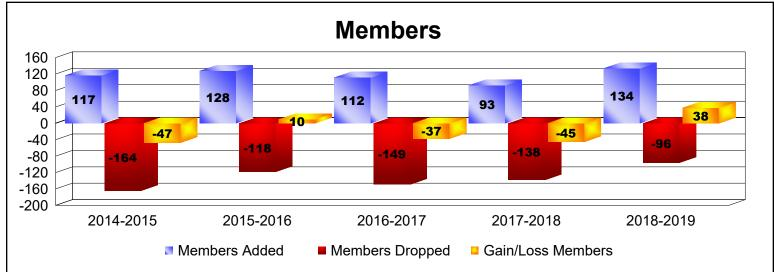
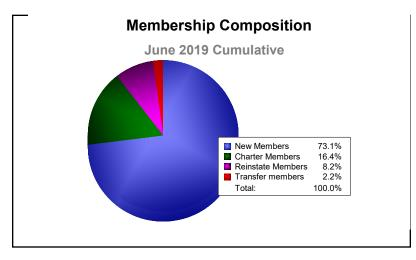
District 11 B2

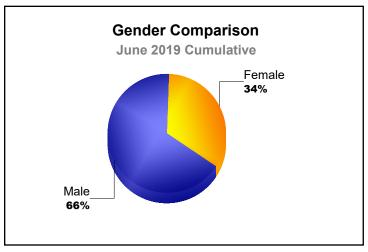
As of June 2019 Cumulative

Year	New Clubs	Dropped Clubs	Gain/ Loss Clubs	New Members	Charter Members	Reinstate Members	Transfer Members	Total Member Added	Total Members Dropped	Gain/ Loss Members
2014-2015	0	-1	-1	105	1	7	4	117	-164	-47
2015-2016	0	-1	-1	92	0	27	9	128	-118	10
2016-2017	0	-2	-2	101	2	5	4	112	-149	-37
2017-2018	0	-1	-1	83	0	5	5	93	-138	-45
2018-2019	1	0	1	98	22	11	3	134	-96	38
Average	0	-1	-1	96	5	11	5	117	-133	-16









MBR0065 Page 1 of 1 10/23/2019 1:29:16PM